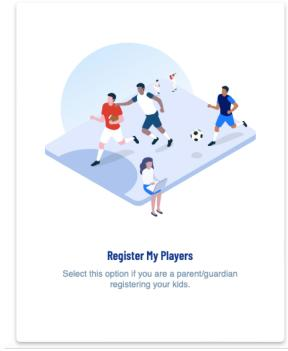


If this is your first time on our website, begin by creating an account.

You will only need to create an account once. You can re-use this account next season.

Click the "REGISTER" button in the upper-right-hand corner of the site.

Click Register My Players to advance to the next screen where you'll begin entering your information.



Okay, let's get to know you first. Before we begin adding your kids to your account, we need to collect a few pieces of information from you, the account holder Account Holder Information First Name * Last Name * (8) Upload Profile Picture Relationship to Player **Contact Information** Cell Phone 1 Required Required Telephone Address Information City * Street * Unit ZIP * State *

If this is your first time enrolling a player, you will need to enter the parent/guardian information. This information will be saved for future enrollments.

Enter your name, relationship to the player, email, address and phone number(s).

You can enter a second parent/guardian on this screen. Note: This is important if you want your spouse to be on the account too.

Once this information has been entered, click the CONTINUE button at the bottom of the screen.

Continue >

On the next screen, select the number of players and enter their first names.

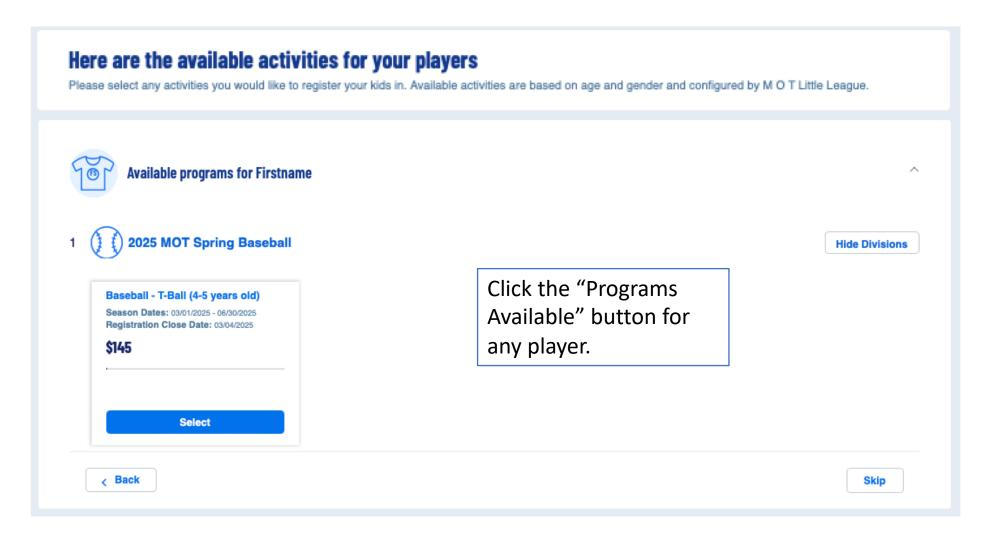


Player Informa	tion			
-	Legal First Name *			
	Sample		Legal Last Name *	
Upload Profile				
Picture	Gender *	-	Date of Birth *	•
Address Inform	pation			
Address Inform				
Same as primary	account Yes 💆		- City'	
	account Yes 💆		City* Middletown	
Same as primary	account Yes 💆			
Same as primary	account Yes 💆			

Enter the information for the player that you are enrolling.

Enter their gender, name, and date of birth. Enter any additional information that is applicable.

Finally, click the Continue button to move to the next screen.



The next screen shows you all the levels of baseball or softball for which your player is eligible. Select one by clicking "Select".

Only select one level per player. After selecting, click the Continue button.

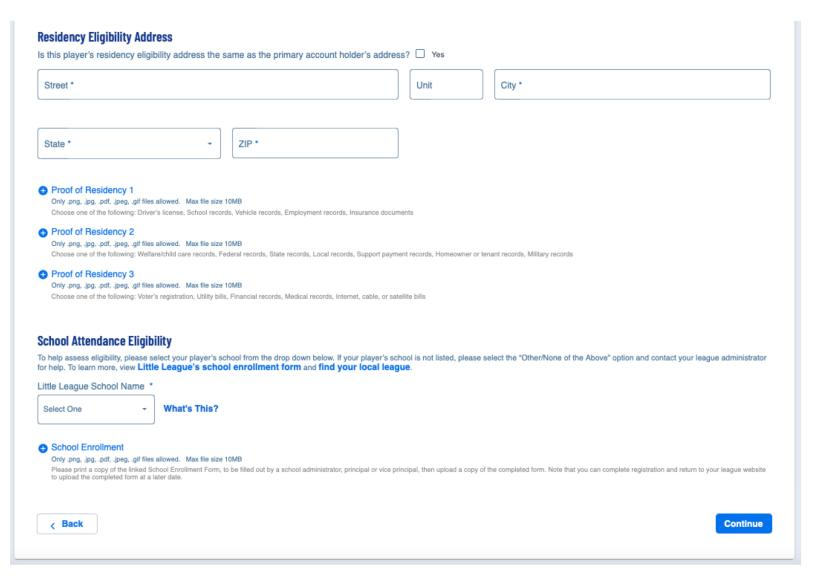
Please fill out the program questions below The following information is requested by your organization for enrollment. Please ensure that Legal First name and Legal Last name are entered below. Online registration fee (Online registration fee) * Volunteer Retainer - See: Parents Page / FAQs for New Parents for details (Volunteer Retainer - See: Parents Page / FAQs for New Parents for details) * I Accept | Accept Firstname Legal First Name Legal Last Name 1 Firstname Sampler 0 Upload Profile Picture Date of Birth Female 1/1/2020 2025 MOT Spring Baseball Little League Privacy Policy * Little League Child Protection ' View / Accept View / Accept School Player Attends * I am interested in volunteering as Umpire Enter Answer 0 / 40 Coach Request (T-Ball and Instructional only) Additional Request / Comment? Enter Answer Enter Answer 0 / 40 Social Media Release and Waiver 1 Yes Yes

The next screen asks you several questions.

Enter the school that the player attends.

You may also indicate:

- If you're interested in being a manager, assistant coach or umpire.
- A coach request.
- Any other comment, like if you would like siblings to play on the same team, etc.
- Social Media Release and Waiver



Farther down the screen, the website checks player eligibility.

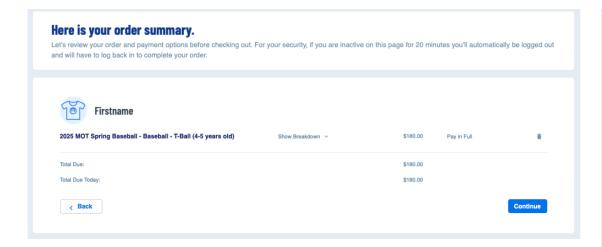
Check the box if the player's address is the same as yours. If it isn't, enter their address here.

Entering proofs of residency is not required for registration.

Select the school that the player attends.

Entering proof of school enrollment is not required for registration.

Click the Continue button to move to the Check-Out screen.



Finally, confirm your order summary and enter your payment information.

Once your registration is complete, you will receive an email confirmation that your registration is complete.

