

DELANCO YOUTH SPORTS ASSOCIATION, INC.

PREVENTION AND TREATMENT OF SPORTS-RELATED CONCUSSIONS AND HEAD INJURIES

A concussion is a traumatic brain injury caused by a direct or indirect blow to the head or body. In order to ensure the safety of pupils that participate in Delanco Youth Sports Association's (DYSA) programs, it is imperative that youth athletes, coaches, and parents are educated about the nature and treatment of sports-related concussions and other head injuries. Allowing a youth athlete to return to play before recovering from a concussion increases the chance of a more serious brain injury.

The DYSA official designation in charge of all coaches being aware of this policy and implementing this policy is the Sports Director.

1. Did a Concussion Occur?

- a. Evaluate the player and note if any of the following symptoms are present:
 - i. Headache
 - ii. Nausea or Vomiting
 - iii. Dazed or Confused
 - iv. Balance Problems or Dizziness
 - v. Sensitivity to Light
 - vi. Sensitivity to Noise
 - vii. Abnormal Physical and/or Mental Behavior
 - viii. Cannot Recall Incident that Caused Injury
- b. Emergency treatment needed?
 - i. Loss of Consciousness
 - ii. Spine or Neck Injury
 - iii. Behavior Patterns Change Drastically

2. Proceed to Protocol

- a. Remove the athlete from play. After evaluating a possible concussion based on the symptoms above, document any symptoms observed on the Suspected Concussion Report. When in doubt, sit them out.
- b. Report your suspicion of concussion to league official immediately.



- c. Ensure that parent/guardian understands that the athlete should be evaluated by an appropriate health care professional as soon as possible. Do not attempt to diagnose the severity yourself.
- d. Communicate with the parent/guardian on the length of recovery time and when the athlete is permitted to return to play, based on physician's permission.

 A repeat concussion that occurs before the brain has fully recovered from the first concussion can slow recovery and increase the likelihood of having long-term issues).
- 3. A Release Letter or Note from Physician Must be Presented to DYSA Official Prior to Return to Play.

Attachments:

Suspected Concussion Report

CDC – A Fact Sheet for Youth Sports Coaches

Resources: https://www.cdc.gov/headsup



Suspected Concussion Report

Today's Date:	Date of Injury:	Time	e of Injury:	
Player's Name:	Date of Bi	rth:	Age:	
Parent/Guardian Name:	Phone Nur	mber:	Sport:	
	Signs and/or Syr	<u>mptoms</u>		
Signs Observed By Coacl	ning Staff Member	Report	ted by Athlete	
Appears dazed or stunned Confused about assignmer Forgets an instruction Unsure of game, score, or Moves clumsily Answers questions slowly Loses consciousness (ever Shows mood, behavior, or Can't recall events prior to Can't recall events after hi	opponent a briefly) personality changes b hit or fall t or fall	Nausea or vom Balance problet Double or blurr Sensitivity to li Sensitivity to no Feeling sluggist Concentration of Confusion Does not "feel n	ms or dizziness y vision ght bise h, hazy, foggy, or groggy or memory problems right" or is "feeling down"	
Report Completed By:	Phone Nur	nber:	Date:	
Parent/Guardian: Your child had Harrisonburg Parks and Recreatevaluation of your child, using concussions, your child will not Parks and Recreation until a prochild is evaluated by a healthcare evaluation. Parent/Guardian Signature:	ation Department due to the dig recommended policies be allowed to return to an ofessional physician has p	he possibility of a and procedures by sports activities provided clearance.	concussion. Based upon the for recognition of potential provided by the Harrisonburg It is recommended that you	
rareni/Guardian Signature:		Date:		

A FACT SHEET FOR Youth Sports Coaches



Below is information to help youth sports coaches protect athletes from concussion or other serious brain injury, and to help coaches know what to do if a concussion occurs.

What is a concussion?

A concussion is a type of traumatic brain injury caused by a bump, blow, or jolt to the head or by a hit to the body that causes the head and brain to move quickly back and forth. This fast movement can cause the brain to bounce around or twist in the skull, creating chemical changes in the brain and sometimes stretching and damaging brain cells.

What is a subconcussive head impact?

A subconcussive head impact is a bump, blow, or jolt to the head that *does not* cause symptoms. This differs from concussions, which *do* cause symptoms. A collision while playing sports is one way a person can get a subconcussive head impact. Studies are ongoing to learn about subconcussive head impacts and how these impacts may or may not affect the brain of young athletes.

How can I keep athletes safe?

As a youth sports coach, your actions can help lower an athlete's chances of getting a concussion or other serious injury. Aggressive or unsportsmanlike behavior among athletes can increase their chances of getting a concussion or other serious injury.³ Here are some ways you can help:

Talk with athletes about concussion:

- Set time aside throughout the season to talk about concussion.
- Ask athletes about any concerns they have about reporting concussion symptoms.
- Remind athletes that safety comes first and that you expect them to tell you and their parent(s) if they think they have experienced a bump, blow, or jolt to their head and "don't feel right."

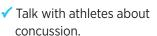
Focus on safety at games and practices:

- Teach athletes ways to lower the chances of getting a hit to the head.
- Enforce rules that limit or remove the risk of head impacts.
- Tell athletes that good sportsmanship is expected at all times, both on and off the field.
- Bring emergency contact information for parents and healthcare providers to each game and practice in case an athlete needs to be seen right away for a concussion or other serious injury.

Multiple concussions

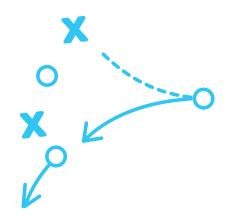
Athletes who have ever had a concussion have a higher chance of getting another concussion. A repeat concussion can lead to more severe symptoms and longer recovery.^{1,2}

Coach's to-do list:





- Encourage concussion reporting among your athletes.
- ✓ Know what to do if you think an athlete has a concussion.
- Learn how to help an athlete safely return to play after a concussion.



Make sure athletes do not perform these unsafe actions:

- Use their head or helmet to contact another athlete.
- Make illegal contact or check, tackle, or collide with an unprotected opponent.
- Try to injure another athlete.

Stay up to date on concussion information:

- Review your state, league, and organization's concussion plans and rules.
- Take a training course on concussion. The Centers for Disease Control and Prevention (CDC) offers free concussion training at cdc.gov/HEADSUP.
- Download CDC's HEADS UP app or another resource that provides a list of concussion signs and symptoms.

Check equipment and sports facilities:

- Make sure all athletes wear a helmet that is appropriate for the sport or activity; ensure that the helmet fits well and is in good condition.
- Work with the game or event manager to fix any concerns, such as tripping hazards or goal posts without proper padding.

One study found that nearly 70% of athletes continued to play with concussion symptoms.⁴



How can I spot a possible concussion?

Athletes who show or report one or more of the signs and symptoms listed below—or who simply say they just "don't feel right"—after a bump, blow, or jolt to the head or body may have a concussion or other serious brain injury. Concussion signs and symptoms often show up soon after the injury, but it can be hard to tell how serious the concussion is at first. Some symptoms may not show up for hours or days.

Signs coaches or parents may observe:

- Seems confused
- Forgets an instruction or is unsure of the game, position, score, or opponent
- Moves clumsily
- Answers questions slowly or repeats questions
- Can't remember events before or after the hit, bump, or fall
- Loses consciousness (even for a moment)
- Has behavior or personality changes

Symptoms athletes may report:

- Headache
- Nausea or vomiting
- Dizziness or balance problems
- Bothered by light or noise
- Feeling foggy or groggy
- Trouble concentrating or problems with short- or long-term memory
- Does not "feel right"

Signs of a more serious brain injury

In rare cases, a concussion can cause dangerous bleeding in the brain, which puts pressure on the skull. Call 9-1-1 if an athlete develops one or more of these danger signs after a bump, blow, or jolt to the head or body:

- A headache that gets worse and does not go away
- Significant nausea or repeated vomiting
- Unusual behavior, increased confusion, restlessness, or agitation
- Drowsiness or inability to wake up
- Slurred speech, weakness, numbness, or decreased coordination
- Convulsions or seizures (shaking or twitching)
- Loss of consciousness (passing out)

Some athletes may not report a concussion because they don't think a concussion is serious.

They may also worry about:

- Losing their position on the team or losing playing time during a game,
- Putting their future sports career at risk,
- Looking weak,
- Letting down their teammates or the team, and/or
- What their coach or teammates think of them.⁵⁻⁷

What should I do if an athlete has a possible concussion?

As a coach, if you think an athlete may have a concussion, you should:

Remove the athlete from play.

When in doubt, sit them out! Record and provide details on the following information to help the healthcare provider or first responders assess the athlete after the injury:

- Cause of the injury and force of the hit or blow to the head or body
- Any loss of consciousness (passed out) and for how long
- Any memory loss right after the injury
- Any seizures right after the injury
- Number of previous concussions (if any)

Keep an athlete with a possible concussion out of play on the same day of the injury and until cleared by a healthcare provider.

Do not try to judge the severity of the injury yourself. Only a healthcare provider should assess an athlete for a possible concussion and decide when it is safe for the athlete to return to play.

Inform the athlete's parent(s) about the possible concussion.


Let parents know about the possible concussion and give them the CDC HEADS UP fact sheet for parents to help them watch the athlete for concussion signs and symptoms at home.

Ask for written instructions from the athlete's healthcare provider on return to play.

This should include information about when the athlete can return to play and steps you should take to help the athlete safely return to play. Athletes who continue to play while having concussion symptoms have a greater chance of getting another concussion. A repeat concussion that occurs before the brain has fully healed can be very serious and can increase the chance for long-term problems. It can even be fatal.

Offer support during recovery.

An athlete may feel frustrated, sad, angry, or lonely while recovering from a concussion. Talk with them about it, and allow an athlete recovering from a concussion to stay in touch with their teammates, such as cheering on their team at practices and competitions.



What steps should I take to help an athlete return to play?

An athlete's return to school and sports should be a gradual process that is approved and carefully managed and monitored by a healthcare provider. When available, be sure to also work closely with your team's certified athletic trainer.

There are six gradual steps to help an athlete safely return to play. These steps should not be done in one day, but instead over days, weeks, or months. *An athlete should move to the next step only if they do not have any new symptoms at the current step.*

Step 1: Return to non-sports activities, such as school, with a greenlight from the healthcare provider to begin the return-to-play process

Step 2: Light aerobic exercise

- Goal: Increase the athlete's heart rate
- Activities: Slow to medium walking or light stationary cycling

Step 3: Sport-specific exercise

- Goal: Add movement
- Activities: Running or skating drills; no activities with risk for contact

Step 4: Non-contact training drills

- · Goal: Increase exercise, coordination, and thinking
- Activities: Harder training drills and progressive resistance training

Step 5: Full-contact practice

- Goal: Restore confidence and have coaching staff assess functional skills
- Activities: Normal training activities

Step 6: Return to regular sports activity

Remember: It is important for you and the athlete's parent(s) to watch for concussion symptoms after each day's activities, particularly after each increase in activity. If an athlete's concussion symptoms come back, or if he or she gets new symptoms when

becoming more active at any step, this is a sign that the athlete is working too hard. The athlete should stop these activities, and the athlete's parent should contact the healthcare provider. After the athlete's healthcare provider says it is okay, the athlete can begin at the step before the symptoms started.



- 1. Chrisman SPD, Lowry S, Herring SA, et al. Concussion incidence, duration, and return to school and sport in 5- to 14-year-old American football athletes. *J Pediatr.* 2019;207:176-184. doi:10.1016/j.jpeds.2018.11.003.
- 2. Guskiewicz KM, McCrea M, Marshall SW, et al. Cumulative effects associated with recurrent concussion in collegiate football players: the NCAA Concussion Study. *JAMA*. 2003;290(19):2549-2555.
- 3. Collins CL, Fields SK, Comstock RD. When the rules of the game are broken: what proportion of high school sports-related injuries are related to illegal activity? *Inj Prev.* 2008;14(1):34-38.
- 4. Rivara FP, Schiff MA, Chrisman SP, Chung SK, Ellenbogen RG, Herring SA. The effect of coach education on reporting of concussions among high school athletes after passage of a concussion law. *Am J Sports Med.* 2014;42(5):1197-1203.
- 5. Kerr ZY, Register-Mihalik JK, Marshall SW, Evenson KR, Mihalik JP, Guskiewicz KM. Disclosure and non-disclosure of concussion and concussion symptoms in athletes: review and application of the socio-ecological framework. *Brain Inj.* 2014;28(8):1009-1021.
- 6. Register-Mihalik JK, Guskiewicz KM, McLeod TC, Linnan LA, Mueller FO, Marshall SW. Knowledge, attitude, and concussion-reporting behaviors among high school athletes: a preliminary study. *J Athl Train*. 2013;48(5):645-653.
- 7. Chrisman SP, Quitiquit C, Rivara FP. Qualitative study of barriers to concussive symptom reporting in high school athletics. *J Adolesc Health*. 2013;52(3):330-335.

The information provided in this fact sheet or through linkages to other sites is not a substitute for medical or professional care. Questions about diagnosis and treatment for concussion should be directed to a physician or other healthcare provider.

Revised August 2019



